

HMGB1 Polyclonal Antibody

Catalog No. A0719 Category Polyclonal Antibodies

ApplicationsWB, IHCObserved MW25kDaCross-reactivityHuman, Mouse, RatCalculated MW24kDa

Immunogen Information

Immunogen A synthetic peptide of human HMGB1

 Gene ID
 3146

 Swiss prot
 P09429

Synonyms HMGB1; HMG-1; HMG3; SBP-1; high mobility

group box 1

Product information

Source Rabbit Isotype IgG

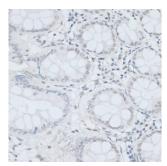
Purification method Affinity purification

Storage Store at -20°C. Avoid freeze / thaw cycles.

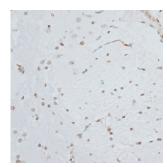
Buffer: PBS with 0.02% sodium azide, 50% glycerol, pH7.3.

Background

This gene encodes a protein that belongs to the High Mobility Group-box superfamily. The encoded non-histone, nuclear DNA-binding protein regulates transcription, and is involved in organization of DNA. This protein plays a role in several cellular processes, including inflammation, cell differentiation and tumor cell migration. Multiple pseudogenes of this gene have been identified. Alternative splicing results in multiple transcript variants that encode the same protein.



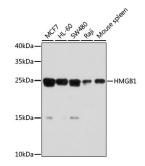
Immunohistochemistry - HMGB1 Polyclonal Antibody (A0719)



Immunohistochemistry - HMGB1 Polyclonal Antibody (A0719)

Recommended Dilutions

WB 1:500 -1:2000 IHC 1:50 -1:200

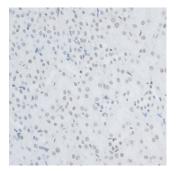


Western blot - HMGB1 Polyclonal Antibody (A0719)

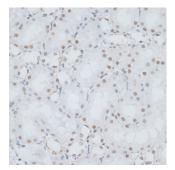


Immunohistochemistry - HMGB1 Polyclonal Antibody (A0719)

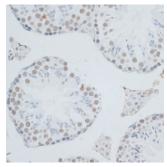




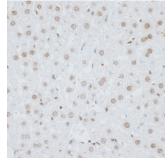
Immunohistochemistry - HMGB1 Polyclonal Antibody (A0719)



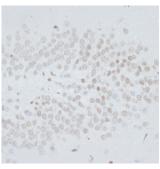
Immunohistochemistry - HMGB1 Polyclonal Antibody (A0719)



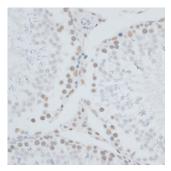
Immunohistochemistry - HMGB1 Polyclonal Antibody (A0719)



Immunohistochemistry - HMGB1 Polyclonal Antibody (A0719)



Immunohistochemistry - HMGB1 Polyclonal Antibody (A0719)



Immunohistochemistry - HMGB1 Polyclonal Antibody (A0719)