

# [KO Validated] SIRT3 Polyclonal Antibody

Catalog No. A5718 Category Polyclonal Antibodies

ApplicationsWB, IHCObserved MW28kDa

Cross-reactivity Human, Mouse, Rat Calculated MW 28kDa/43kDa

### **Immunogen Information**

Immunogen A synthetic peptide corresponding to a sequence within amino acids 300 to

the C-terminus of human SIRT3 (NP\_036371.1).

 Gene ID
 23410

 Swiss prot
 Q9NTG7

Synonyms SIRT3; SIR2L3; sirtuin 3

### **Product information**

Source Rabbit Isotype IgG

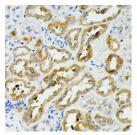
Purification method Affinity purification

**Storage** Store at -20°C. Avoid freeze / thaw cycles.

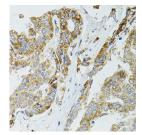
Buffer: PBS with 0.02% sodium azide, 50% glycerol, pH7.3.

## **Background**

This gene encodes a member of the sirtuin family of proteins, homologs to the yeast Sir2 protein. Members of the sirtuin family are characterized by a sirtuin core domain and grouped into four classes. The functions of human sirtuins have not yet been determined; however, yeast sirtuin proteins are known to regulate epigenetic gene silencing and suppress recombination of rDNA. Studies suggest that the human sirtuins may function as intracellular regulatory proteins with mono-ADP-ribosyltransferase activity. The protein encoded by this gene is included in class I of the sirtuin family. Two alternatively spliced transcript variants that encode different proteins have been described for this gene.



Immunohistochemistry - [KO Validated] SIRT3 Polyclonal Antibody (A5718)




Immunohistochemistry - [KO Validated] SIRT3 Polyclonal Antibody (A5718)


#### **Recommended Dilutions**

WB 1:500 -1:1000

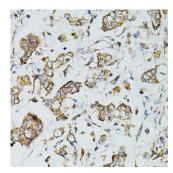
IHC 1:20 - 1:50



Western blot - [KO Validated] SIRT3 Polyclonal Antibody (A5718)



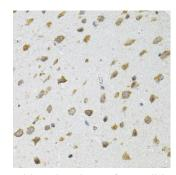
Western blot - [KO Validated] SIRT3 Polyclonal Antibody (A5718)



Immunohistochemistry - [KO Validated] SIRT3 Polyclonal Antibody (A5718)

Phone: 888.754.5670

Email: info@abclonal.com



Immunohistochemistry - [KO Validated] SIRT3 Polyclonal Antibody (A5718)